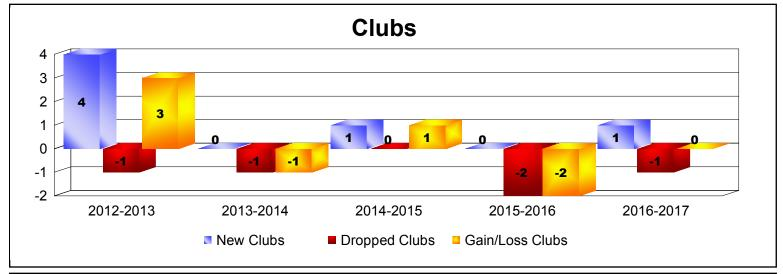
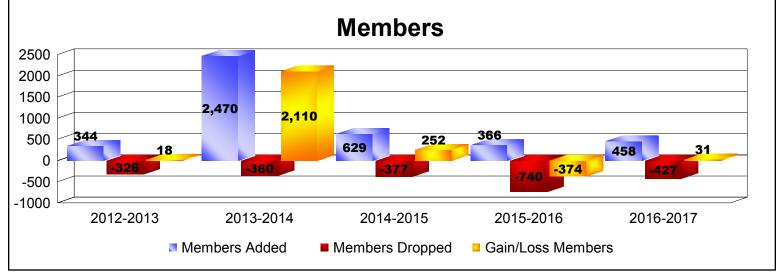
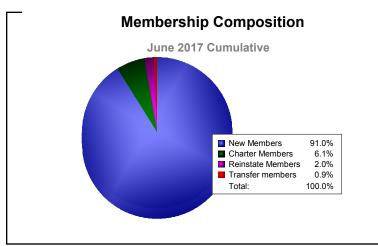
District 334 D

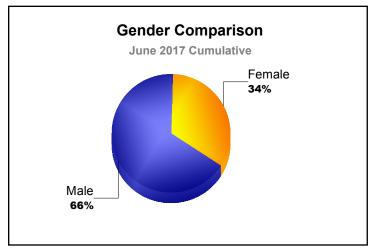
As of June 2017 Cumulative

Year	New Clubs	Dropped Clubs	Gain/ Loss Clubs	New Members	Charter Members	Reinstate Members	Transfer Members	Total Member Added	Total Members Dropped	Gain/ Loss Members
2012-2013	4	-1	3	252	90	1	1	344	-326	18
2013-2014	0	-1	-1	2463	0	4	3	2470	-360	2110
2014-2015	1	0	1	580	48	1	0	629	-377	252
2015-2016	0	-2	-2	359	0	6	1	366	-740	-374
2016-2017	1	-1	0	417	28	9	4	458	-427	31
Average	1	-1	0	814	33	4	2	853	-446	407









MBR0065 Page 1 of 1 7/21/2017 12:50:35PM